

GN & DEFINIT

ShipExplorer Visualisator

EPARATION & PRODUCTION

# **TRIDENT** ShipExplorer VISUALISER

Stranger .

#### **TRIDENT ShipExplorer**<sup>™</sup> suite

A modular suite that complement the CAD system by using the 3D model data for production purposes. Consists of 7 modules: Visualiser (module for ship's visualisation), Drafting (creation of shipbuilding documentation), Painting (spaces definition and estimation of paint quantities), **Nesting** (for plates and profiles), **Welding** (weld data definition), **Measure** (dimension control) and Pipe Production (pipe spools generation).

### **Our strengths**

- 30 years of experience in shipbuilding industry
- Over 150 man-years experience in programming and application development
- Expertize in shipbuilding processes
- Rapid support for user questions, customization and new feature requests
- Constant development and improvement of our products

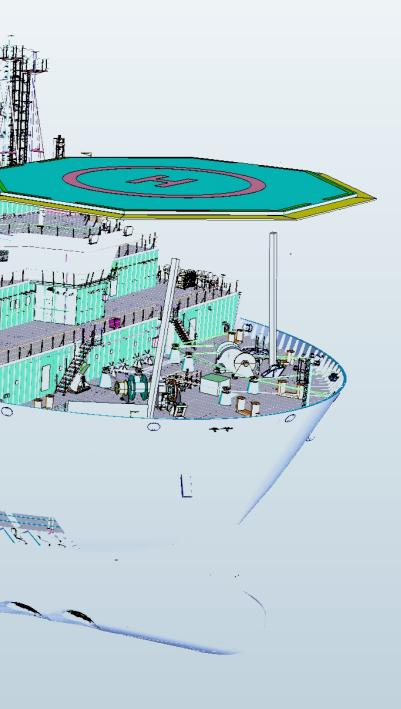
© July 2014 - All rights reserved. Information described herein is furnishe for information use only and is subject to change without notice. TRIDENT Visualiser<sup>™</sup> is a part of TRIDENT ShipExplorer<sup>™</sup> suite.

To find out more, please visit www.uscs.hr/shipexplorer.htm










# Visualisation tool for hull structure and outfitting

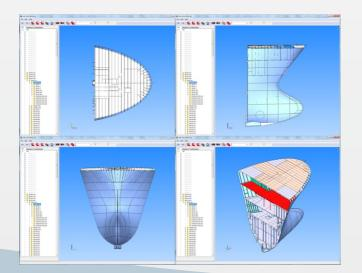
TRIDENT Visualiser is part of ShipExplorer suite, designed to complement the CAD system by using the 3D model data for production purposes.

- · Allows easy visualisation of complex spaces comprised of hull structure and corresponding equipment.
- . Thanks to a modular organisation, Visualiser can easy interact with other modules, and therefore it plays the role of central point for other applications from the TRIDENT ShipExplorer suite.



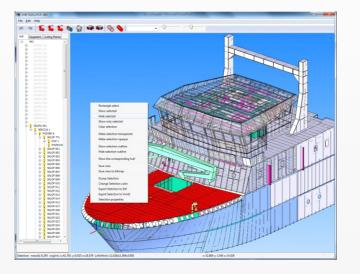
# Simple user interface and easy model manipulation

- Importing geometry for single nodes or branches of the structure, for arbitrary selected portions of the structure, both for the hull and outfitting part.
- Efficient view manipulation (zoom, rotation, translation) using the mouse, where the point of zoom or rotation can be easily selected.
- Predefined standard views, and the possibility to store an unlimited number of user defined views.



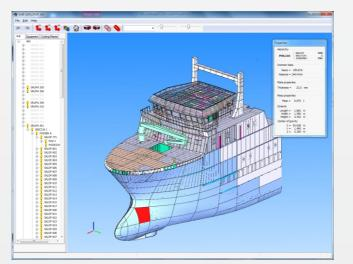
# **Fully interactive**

- · Shaded or wireframe display of structure elements, various transparency levels of elements can be defined, or the elements can be hidden.
- \* Full interaction between the hierarchy tree window and the graphic window.



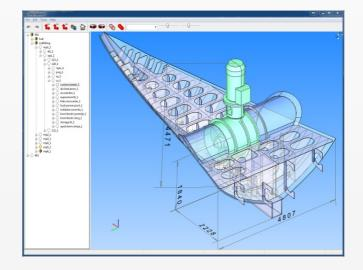
# Non-graphical attributes

- \* Display of element non-graphical attributes, including attributes coming from the CAD model (material, mass, centre of gravity, etc.), together with attributes from PDM and ERP systems.
- A powerful product structure search tool.
- · Loading outfitting for corresponding hull or vice versa.



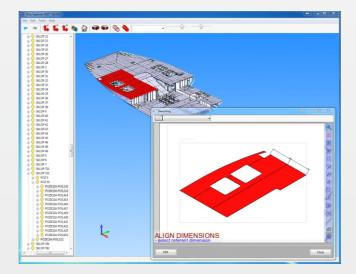
# **Cutting planes / Interactive Dimensioning**

- To facilitate the exploration of hidden parts of the ship by cutting it with user defined planes and hiding the part of the model on one side of the plane.
- The number of cut planes is not limited, and each cut plane can be defined by surface normal vector, by coordinate axes, by frame or by distance from baseline.
- · Dynamic distance measurement, with automatic placement of measurement points on characteristic model points (vertexes, edges), with smart placement of dimension lines in an optimal way concerning the dimension readability and visibility.



# **Basic sketching tool**

· Adds the possibility of a quick and efficient creation of simple sketches for the selected geometry, with the addition of standard 2D entities to the underlying model directly in Visualiser, to be used in situations where a more powerful tool for document generation, ShipExplorer Drafting, is not needed.



## Varoius display capabilities

- · Ortographic or perspective display mode.
- · Stereo 3D capabilities (with adequate hardware support).
- · Fly-through mode.



## Import

- Supports importing major CAD model data formats
- Support for other CAD model formats can be easily added
- · Example of supported formats: dwg, dxf, dwf, dgn, sat

### **Project collaboration**

· Multiple users can work together on the different parts of the same project using master-slave project capability

### Multiplatform support

Runs on following platforms (32bit and 64bit):

- Windows: 2000, XP, 7, 8
- Linux: Ubuntu, Fedora, Arch Linux
- Oracle Solaris: SPARC, x86

