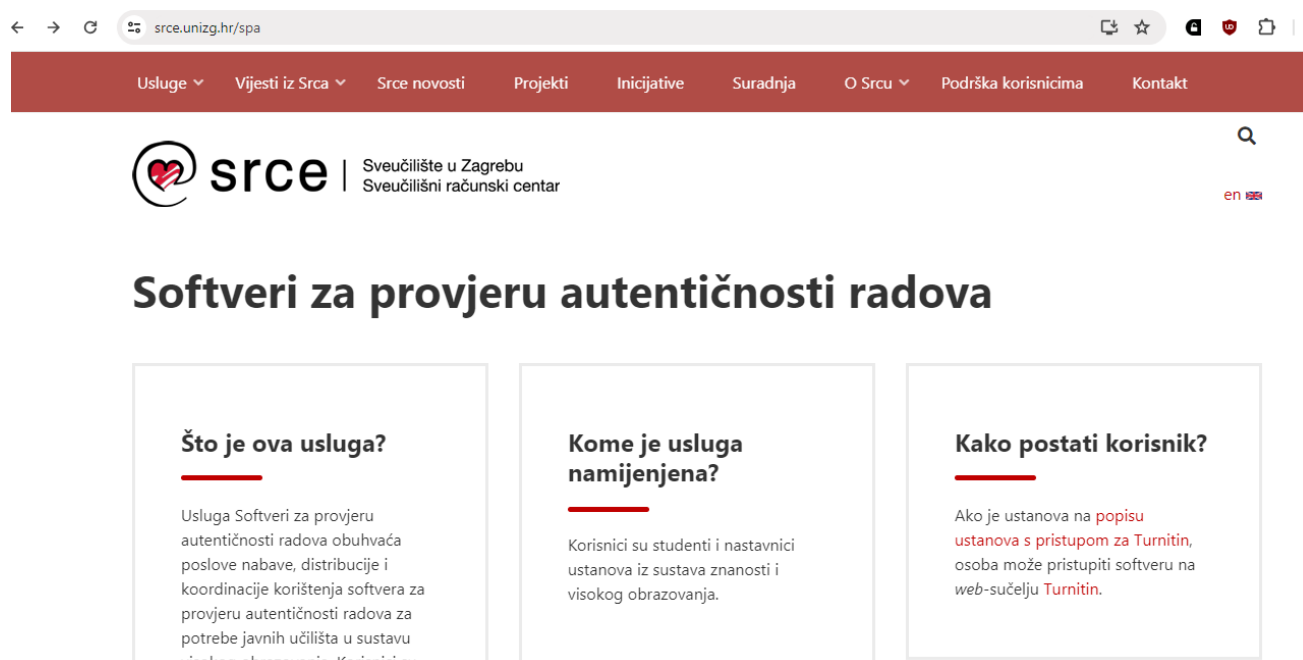


## Upute za korištenje Turnitina - samoprovjera

1. Otići na stranicu Srca - Softveri za provjeru autentičnosti radova <https://www.srce.unizg.hr/spa>.
2. Kliknuti gumb Pristup softveru Turnitin na stranici i prijaviti se korištenjem AAI@EduHr identiteta.
3. Odabrati Enroll in a class opciju (nalazi se na dva mjesta u sučelju).
4. Upisati Class ID i Enrollment key i kliknuti Submit. Class ID i Enrollment key nalaze se na e-učenju: Radionice Knjižnice -> Radionica Turnitin – studenti.
5. Kliknuti na Class name „Fakultet strojarstva i brodogradnje“.
6. Kliknuti gumb Open.
7. Kliknut gumb Upload Submission.
8. Detaljne upute na: <https://wiki.srce.hr/display/CEU/Turnitin%3A+upute+i+animacije>

### 1. korak



### 2. korak

Od akademske godine 2023./2024. sva javna visoka učilišta mogu koristiti softver Turnitin za provjeru autentičnosti radova.

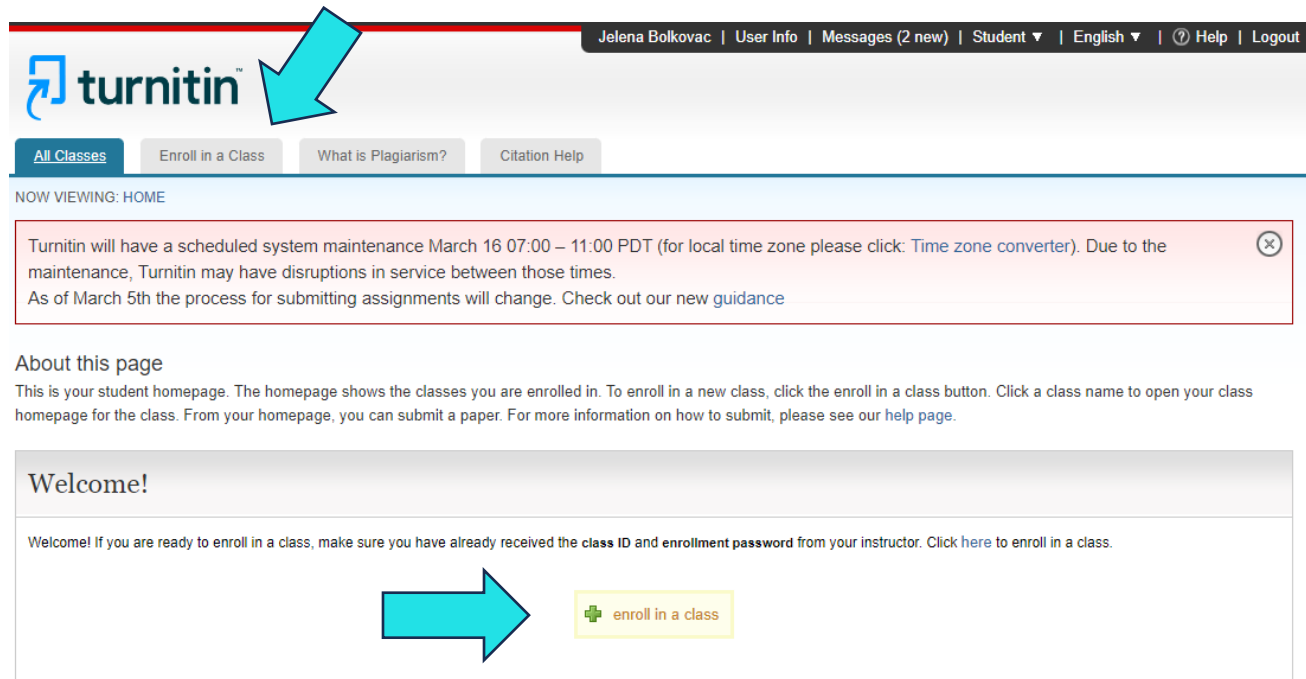
Licencije omogućuju **neograničen broj provjera za svakog od upisanih studenata, a provjeru radova** (od seminarskih do završnih i doktorskih) **moгу izvršiti nastavnici i studenti** odnosno **nenastavno osoblje** sukladno procedurama i potrebama na visokom učilištu. Informacije o korištenju na pojedinom visokom učilištu moguće je dobiti od strane imenovanih administratora ustanove.

Korisnici softveru pristupaju pomoću **elektroničkog identiteta u sustavu AAI@EduHr**.



Popis administratora za Turnitin na javnim visokim učilištima

### 3. korak



Turnitin logo and navigation links: Jelena Bolkovac | User Info | Messages (2 new) | Student | English | Help | Logout

Buttons: All Classes, Enroll in a Class, What is Plagiarism?, Citation Help

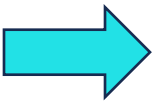
NOW VIEWING: HOME

Turnitin will have a scheduled system maintenance March 16 07:00 – 11:00 PDT (for local time zone please click: [Time zone converter](#)). Due to the maintenance, Turnitin may have disruptions in service between those times. As of March 5th the process for submitting assignments will change. Check out our new [guidance](#)

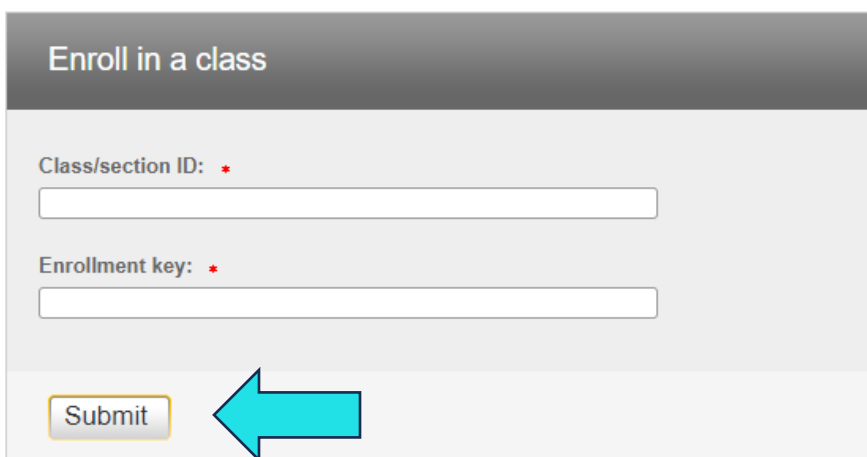
About this page  
This is your student homepage. The homepage shows the classes you are enrolled in. To enroll in a new class, click the enroll in a class button. Click a class name to open your class homepage for the class. From your homepage, you can submit a paper. For more information on how to submit, please see our [help page](#).

Welcome!

Welcome! If you are ready to enroll in a class, make sure you have already received the **class ID** and **enrollment password** from your instructor. Click [here](#) to enroll in a class.

 [enroll in a class](#)

### 4. korak



Enroll in a class

Class/section ID: \*

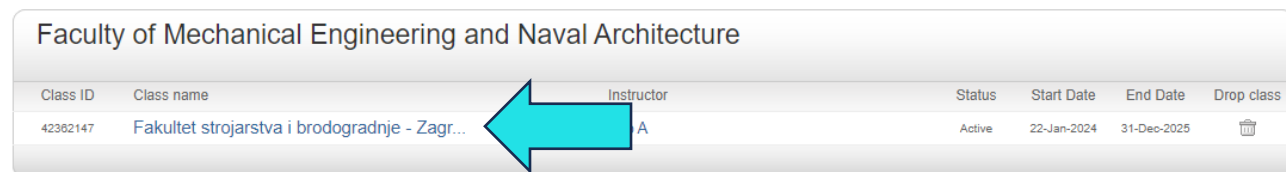
Enrollment key: \*


[Submit](#)

### 5. korak

#### About this page

This is your student homepage. The homepage shows the classes you are enrolled in. To enroll in a new class, click the enroll in a class button. Click a class name to open your class homepage for the class. From your homepage, you can submit a paper. For more information on how to submit, please see our [help page](#).



Faculty of Mechanical Engineering and Naval Architecture						
Class ID	Class name	Instructor	Status	Start Date	End Date	Drop class
42362147	Fakultet strojarstva i brodogradnje - Zagr...	A	Active	22-Jan-2024	31-Dec-2025	


## Upute za korištenje Turnitina - samoprovjera

### 6. korak

Class Homepage

This is your class homepage. To access more information about the assignment, click the "Open" button.


Assignment Inbox: Fakultet strojarstva i brodogradnje - Zagreb


Assignment Title	Dates	
Provjera radova za studente	Start 22-Jan-2024 12:09PM Due 14-Oct-2024 11:59PM Post 14-Oct-2024 11:59PM	 <a href="#">Open</a>

### 7. korak

[Assignment Dashboard](#) [PeerMark Reviews](#)

> Assignment PD ?

 [Upload Submission](#)



You have no active papers in this assignment.